


I can write my Elephant Ending

A) Essential Teaching: Complete the Sentence(s) writing Practitioner Note:

- Use Practitioner Plan from previous session to complete an abridged Shared Write / Modelled Write of this part of the story.
- Ensure that the PE hoop of the corresponding colour in on the carpet.
- Ensure the IWB of the relevant Story Friend Section is ready.
- Ensure the previous lesson Planning Circle is ready.

Shared / Modelled Write: 10 - 15 minutes

Look to the class Practitioner Plan to help with each sentence. Once the modelled writing of this element has been demonstrated, it must be checked that the writing is accurate. Wise Owl will help us use the Sentence Accuracy Checker (see below) to make sure each sentence contains everything that is needed. Always cross reference the Writer's Knowledge that Wise Owl helped children find and make edits to the Modelled Writing as appropriate.



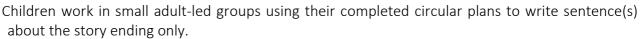
WRITE: 10 minutes

Children use their Planning Circles document to orally construct a simple sentence and write.

OPTION A: Whole class write their story element

OPTION B: Smaller adult-led groups to complete the relevant story element

Children use their Plan to write their own sentence(s) for the Ending



• Some children may want to use the pictures from the Example Text: Sentence Planners in order to rehearse and write their sentences.

• Use phoneme mats, phoneme frames, sound buttons, magnetic letters to support children to apply known GPCs

- Use Common Exception Word cards and the Working Wall
- Always check over work using the Sentence Accuracy Check



For this lesson, you will need:

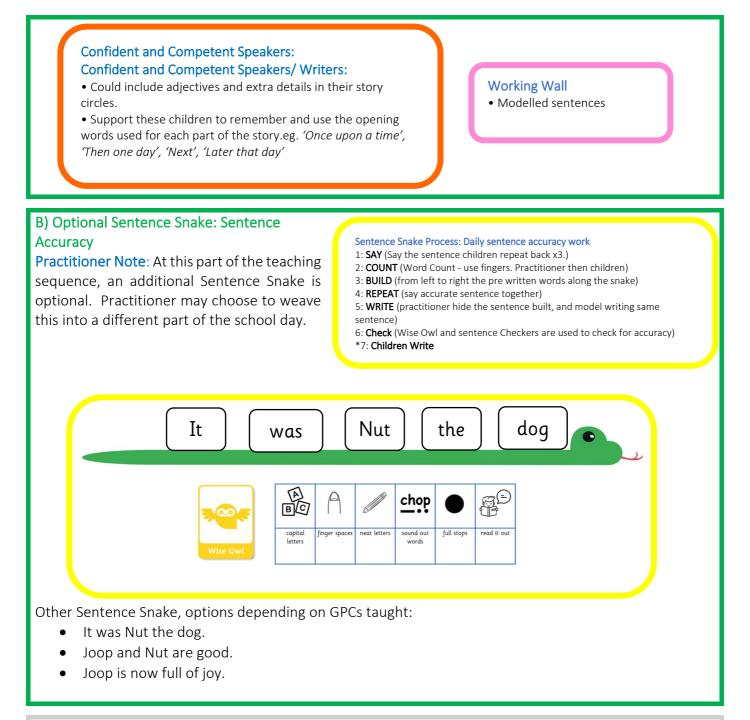
- Practitioner / class Story Planning Circle
- Props / images
- Writer's Knowledge
- Sentence Checkers

When modelling always:

- Leave spaces between words
- Use a writerly voice to talk about capital letters, full stops (shown by the snake's eye), letter formations, spelling common exception words and GPCs

Vest CW Lives when maken this writing really good. Can yoo help no find these different thing? You can use them when you write? Describing words Full stops and capital letters Start each Start each story in a different way Repeat words Repeat words Repeat words Repeat words Repeat words Repeat words Construction of the story in a different way Describe the character and setting

Copyright ©Literacy Counts Ltd. You may use this resource freely in your school or setting but it cannot be reproduced, modified or used for commercial purposes without the express permission of Literacy Counts Ltd. V2



C) Optional Additional Activities for Essential Teaching (Element A)

• Provide rope or ribbon (to represent the Sentence Snake), small whiteboards, pens, cards and pencils to independently write words using their known GPCs or retrieving correctly spelt common exception words from environmental resources. Leave these in the continuous provision so children can independently write sentences that relate to *Juniper Jupiter*.

D) Linked Activity: Understanding the World

• Children can produce a checklist of the requirements needed to be a superhero's side-kick.